

Corporate Carbon Footprint

Nationwide Hygiene Supplies Ltd. has worked with ClimatePartner to calculate a corporate carbon footprint (CCF). The CCF reflects the total CO₂ emissions released by a company within the defined system boundaries over a specified period of time. A CCF can also refer to only part of a company, for example, one or more locations of the company. This CCF is for the calculation **Pearroc**. The calculation was based on the guidelines of the Greenhouse Gas Protocol Corporate Accounting and Reporting Standard (GHG Protocol).

CCF - the basis for climate action

Calculate, reduce, offset - these are the crucial steps to tackling climate change in accordance with the Paris Agreement.

The foundation for any climate action starts with calculation: A company that knows their carbon footprint also knows which parts of their business cause emissions and how high the emissions are.

At the same time, a carbon footprint helps companies to understand which areas have the greatest potential for avoidance and reduction, to set reduction targets, and to develop and implement appropriate reduction measures. Annual CCF reports allow companies to check their progress against reduction targets and to identify areas where emissions can be further reduced.

If the generated emissions are offset, a company can credibly claim carbon neutrality.

Results

The following emissions were calculated for **Pearroc** for the period **Jan 2021 - Dec 2021**:

CO₂ emissions

Result

Overall results 2	212,780.51 kg CO₂
-------------------	-------------------

By comparison



The emissions correspond to the carbon footprint of 24 Europeans. One person in Europe emits an average of 8.7 t of CO_2 per year ¹

¹⁾ Source: EEA 2019, European Environment Agency: EEA greenhouse gas - data viewer, EU-27 value for total emissions with international transport (CO_2e), https://www.eea.europa.eu/data-and-maps/data/data-viewers/greenhouse-gases-viewer (retrieved 01/31/2022.)

Our calculation approach

Principles

In preparing the corporate carbon footprint and this report, five basic principles were observed in accordance with the GHG Protocol:

Relevance: The calculation should account for all greenhouse gas (GHG) emissions that appropriately reflect the company's carbon footprint. This report is designed to support internal and external decision-making.

Completeness: The report must include all GHG emissions within the selected system boundaries. Any significant exclusions of data must be clearly documented, disclosed, and justified.

Consistency: Consistent methodologies are used so that the company's emissions can be can be compared over time.

Transparency: All important aspects of a company are recorded objectively, and any assumptions, data gaps and resulting extrapolations or data exclusions are presented clearly and openly in this report.

Accuracy: The calculations of GHG emissions are designed to ensure that they are neither overnor undervalued. The report aims to be as accurate as possible and to minimise uncertainties, so that the company can make appropriate decisions.

Data collection and calculation

CO₂ emissions were calculated using the company's consumption data and emission factors researched by ClimatePartner. Wherever possible, primary data were used. If no primary data were available, secondary data from highly credible sources were used. Emission factors were taken from scientifically recognized databases such as ecoinvent and DEFRA.

CO₂ equivalents

The corporate carbon footprint calculates all emissions as CO_2 equivalents (CO_2 e), which this report also refers to as " CO_2 ".

This means that all relevant greenhouse gases, as stated in the IPCC Assessment Report, were taken into account in the calculations. These include carbon dioxide (CO_2), methane (N_2O), hydrofluorocarbons (HFC), perfluorocarbons (PFC), sulfur hexafluoride (SF6), and nitrogen trifluoride (NF3). Each gas has a different ability to warm the earth's atmosphere, and each remains in the atmosphere for different lengths of time. To make their effect comparable, they are converted to CO_2 equivalents (CO_2 e) as a basic unit and multiplied by their global warming potential (GWP). The GWP describes how strong a gas can warm the atmosphere compared to CO_2 over a period of time, usually 100 years.

For example, methane has a global warming potential of 28, so the warming effect of methane is $28 \text{ times greater than } CO_2 \text{ over } 100 \text{ years.}^2$

Electricity: market-based and location-based approaches

Emissions for electricity were calculated using both the market-based method and the location-based method. This dual reporting approach is recommended by the GHG Protocol.

For the market-based method, the company provided specific emission factors for the electricity they purchased, if available. If these specific factors were not available, factors for the residual mix in the country of operation were used, or, if this was unavailable, the average grid mix of the country was used.

The report also states the location-based method. In this method, the average electricity grid mix for the country is calculated. This enables a direct comparison of the company's values with the country-specific average.

²⁾ Source: Intergovernmental Panel on climate change, "Climate Change 2021 The Physical Science Basis", S. 1842, https://www.ipcc.ch/report/ar6/wg1/downloads/report/IPCC_AR6_WGI_Full_Report.pdf (retrieved on 31.01.2022)

Operational System Boundaries

Operational system boundaries indicate which activities are covered by the carbon footprint. The various emission sources have been divided into three scopes in accordance with the GHG Protocol:

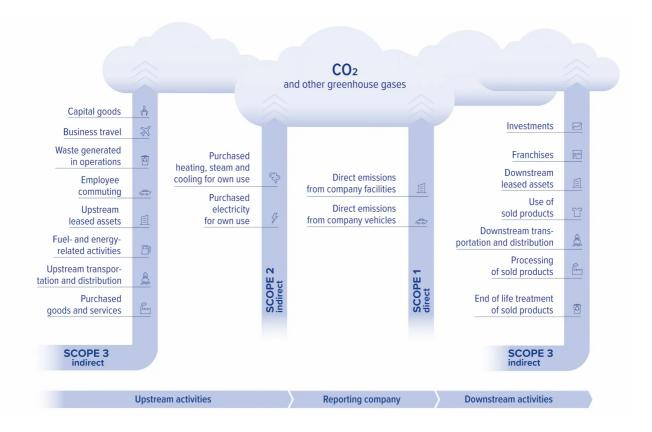
Scope 1 includes all emissions generated directly, for example by company-owned equipment or vehicle fleets.

Scope 2 lists emissions generated by purchased energy, for example electricity and district heating.

Scope 3 includes all other emissions that are not under direct corporate control, such as employee travel or product disposal.

Figure

Activities divided by scope



Largest emission sources - greatest potential for reduction

The CCF makes it possible to identify the largest emissions sources, also called hotspots. These are the most impactful areas to target when planning reductions.

Figure CO_2 emissions categorised by scope 1, 2, and 3

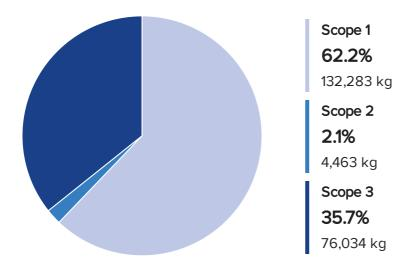
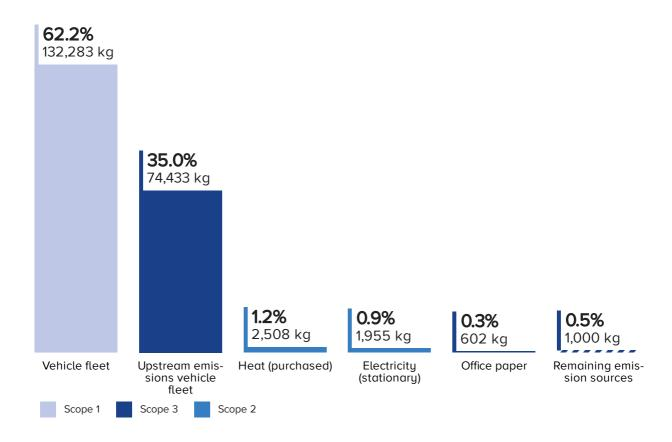


Figure
The largest CO₂ emission sources



CCF Results Table: Pearroc

Overall results for the period 01/2021 - 12/2021

.

Emission sources	kg CO₂	%
Scope 1	132,283.03	62.2
Direct emissions from company vehicles	132,283.03	62.2
Vehicle fleet	132,283.03	62.2
Scope 2	4,463.31	2.1
Purchased heating, steam, and cooling for own use	2,508.09	1.2
Heat (purchased)	2,508.09	1.2
Purchased electricity for own use ³	1,955.22	0.9
Electricity (stationary)	1,955.22	0.9
Electricity (vehicle fleet)	0.00	0.0
Scope 3	76,034.17	35.7
Fuel- and energy-related activities	75,058.46	35.3
Upstream emissions vehicle fleet	74,432.64	35.0
Upstream emissions heat	429.23	0.2
Upstream emissions electricity	196.58	0.1
Purchased goods and services	657.97	0.3
Office paper	601.65	0.3
Water	56.32	0.0
Employee commuting	315.25	0.1
Employee Commuting	315.25	0.1
Downstream transportation and distribution	2.49	0.0
Outbound logistics	2.49	0.0
Overall results	212,780.51	100.0

³⁾ Calculated using the market-based method. Emissions calculated using the location-based method are 1,273.01 kg $\rm CO_2$.

Next steps

Nationwide Hygiene Supplies Ltd. should use these findings to drive meaningful climate action. This includes finding ways to continuously reduce emissions as well as offsetting any emissions that cannot immediately be reduced. Climate neutrality is achieved through offsetting, and the label may be used accordingly.

Reducing emissions

The concentration of greenhouse gases in the atmosphere is responsible for global warming so we must reduce our emissions as quickly and broadly as possible. Defining clear and measurable reduction targets are the best way to start. A reduction plan detailing specific actions and team responsibilities will help the organisation to make quick and meaningful progress.

A creative and courageous approach is needed. Reduction targets should be ambitious and reflective of current scientific and technological understanding. ClimatePartner recommends differentiating between short-, medium-, and long-term reduction targets because some measures can be implemented quickly whilst others take time, for example, making changes to processes, product design and supply chains. Creating reduction plans is a continuous, iterative process that should be an integral part of the corporate strategy.

Reduction guide

In general, any reduction measures should be relevant to the needs of the company: there are no standard solutions. The corporate carbon footprint enables you to identify reduction potentials and use this knowledge to define individual reduction measures.

In general, there are two ways to reduce emissions:

Decrease activities that emit greenhouse gases, for example, by reducing energy consumption, use of raw materials, or the number of business trips taken by employees.

Reduce the intensity of emissions by selecting services, raw materials, and energy products that have lower emission factors, for example, by switching to a green electricity tariff.

The following section lists some the options for taking climate action.⁴

Scope 1+2

- Use renewable energy sources by switching to biogas, green electricity, etc.
- Use more climate-friendly refrigerants by switching to ammonia, propane, etc.
- Increase energy efficiency through newer machines, etc
- Optimise processes and products through new procedures, improved product design, etc.

Scope 3

- Conserve resources through avoidance, such as making fewer business trips, using less packaging, producing less waste, etc.
- Use more climate-friendly raw materials such as plant-based, regional and recycled raw materials
- Choose more climate-friendly options in daily activities, such as taking the train over flights or choosing a company bicycle over a company car, etc.
- **Engage with your suppliers** and encourage them to take more climate action by sharing best practices, knowledge, etc.
- **Engage your employees** by offering incentives to implement climate-friendly measures, providing continual training opportunities, etc.

⁴⁾ This overview does not guarantee completeness. Each measure must be assessed for appropriateness to the specific company.

Offsetting emissions

We must act now to limit global warming to 1.5 $^{\circ}$ C. Implementing CO₂ reduction measures usually needs a long-term, step-by-step approach. ClimatePartner therefore recommends that **Nationwide Hygiene Supplies Ltd.** offsets any remaining emissions (those which cannot currently be reduced) immediately by supporting certified carbon offset projects. In doing so, companies take responsibility for the emissions they are emitting today whilst taking action to reduce their emissions over time.

Why offsets work

Greenhouse gases such as CO₂ are evenly distributed in the atmosphere, and the concentration of greenhouse gases is therefore similar everywhere on earth. Emissions that cannot yet be avoided by a company can thus be offset by carbon offset projects anywhere in the world.

More than just climate action

Offset projects function in different ways. Some remove CO_2 from the atmosphere, for example, through reforestation projects, whilst others prevent further CO_2 emissions, for example, through the expansion of renewable energies.

In addition, our high-quality carbon offset projects promote the economic, social, and sustainable development of the region. Each of our projects are certified according to international standards, thus ensuring that they improve the lives of local communities as well as the climate.

Verified emissions savings

The exact amount of CO_2 saved by each project is determined by independent organisations. The project developers can then sell these CO_2 savings in the form of certified emission reductions. The resulting income then finances the project, which would be unable to function without it. Further information is available at: https://www.climatepartner.com/en/carbon-offset-projects

Carbon neutrality

Once a company offsets their emissions, they become carbon neutral.

To ensure that all emissions generated are offset within the system boundaries, a safety margin of 10% is applied to the total footprint. This compensates for uncertainties in the underlying data that naturally arise from the use of database values, assumptions or estimates.

CO₂ Offsets

	kg CO ₂	
Overall results		
Not yet carbon neutral	212,780.51	
Already carbon neutral	0.00	
CO ₂ emissions to be offset incl. 10% safety margin	234,058.56	

Effective climate action

Our ClimatePartner team are happy to help you take further climate action!

Your contact

+44 203 0938 264 or support@climatepartner.com.

Imprint

Publisher

ClimatePartner UK Ltd.
Sustainable Workspaces, County Hall, 3rd Floor
Westminster Bridge Road
SE1 7GP London

+44 203 0938 264 support@climatepartner.com www.climatepartner.com

On behalf of

Nationwide Hygiene Supplies Ltd. Nationwide House Foxwood Road Peak Business Park S41 9RF Chesterfield

www.nationwide-hygiene.com

Copyright

Copyright is held by the publisher. Reproduction of this report in whole or in part in any other form is permitted only with the written consent of the copyright holder.